


PAINTED DESERT

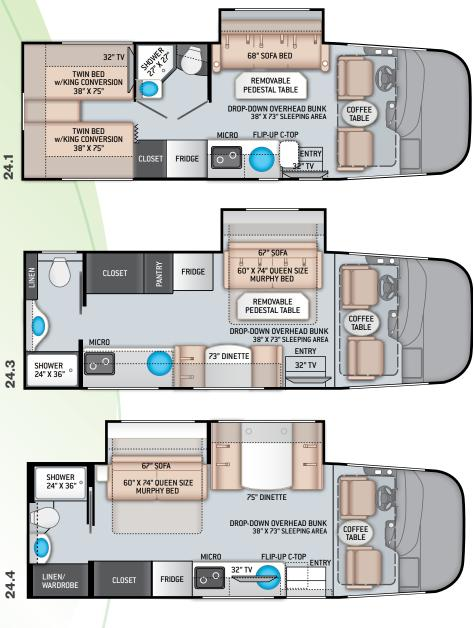


STRATUS MID-MAX



DIVINE LINEN





IVORY COAST





OPTIONAL HOME COLLECTION

SILVER OAK

# Featured Highlights

## **CONSTRUCTION & EXTERIOR**

- Ford<sup>®</sup> E-Series Chassis TorgShift<sup>®</sup> 6-Speed Automatic with Overdrive Transmission
- Premium One-Piece Roof
- One-Piece Fiberglass Front Cap HD-MAX<sup>®</sup> Exterior with Graphics Package
- Lighted Rotocast Storage Compartments
- Flush Mount Radius Compartment Doors
- Power Patio Awning with Integrated LED Lighting
- Slideout Room Topper Awning(s)
- Entry Door Grab Handle
- Frameless Windows
- 8,000-lb. Trailer Hitch with 7-pin Round Connector

#### **CONSTRUCTION &** EXTERIOR OPTION

Electric Stabilizing System

## **AUTOMOTIVE & COCKPIT**

- 10" Touchscreen Dash Radio with Bluetooth<sup>®</sup>, Android Auto<sup>®</sup>, Apple CarPlay<sup>™</sup> & SiriusXM<sup>®</sup> Ready
- Heated/Remote Exterior Mirrors with Integrated Side View Cameras
- Reclining/Swivel Leatherette Captain's Chairs with Stow-Away Coffee Table
- Emergency Engine Start Switch
- Cruise Control
- Tilt Steering Wheel

- Map Light
- Fog Lights
- Power Privacy Shade on Windshield
- 16" Tires with Stainless Steel Wheel Liners
- Valve Stem Extenders on Rear Wheels Dash Workstation with
- 110-volt & 12-volt Outlets
  - Power Drop-Down Hide-Away Overhead Bunk with Cotton Cloud™ Mattress & Bunk Ladder

## AUTOMOTIVE & COCKPIT OPTION

Power Driver's Seat

### INTERIOR

- Rubber Tread Entry Steps with Lighted Step Well
- Residential Vinyl Flooring
- 82" Interior Ceiling Height
- LED Lighting
- Ceiling Ducted Air Conditioning System
- Euro-Style Cabinet Doors with Soft Close Hidden Hinges & Nickel Finish Hardware Full Extension Ball-Bearing Metal
- Drawer Guides
- Removable Pedestal Table (24.3)
- Covers & King Conversion (24.1)
  - Bedspread & Pillow Shams Headboard (24.1)
  - - Bedroom USB Charging Center for Electronics

Leatherette Manual Murphy-

Window Privacy Roller Shades

Home Collection Interior Decor

Two Burner Gas Cooktop, Glass

Bed Sofa (24.4)

INTERIOR OPTIONS

and Cabinet Package

Double Door Refrigerator

Cover with Electric Start

Lighting Above Cooktop

Convection Microwave Oven

Pressed Laminate Countertop

Flip-Up Countertop Extension

Large Undermount Stainless Steel Single

Bowl Sink with Cover & Single Handle

Kitchen Faucet with Pull-Down Sprayer

Protective Cover & Task

with Sink Cover

(24.1 & 24.4)

Waste Basket

**KITCHEN** 

Bedroom12-volt Outlet for CPAP Machine

- 12-volt Attic Fan with Cover in Bedroom (24.1 & 24.3)
- Foot Flush Porcelain Toilet
- Stainless Steel Bathroom Sink
- 12-volt Power Vent in Bathroom with Wall Switch (24.1 & 24.3)
- + 12-volt Attic Fan with Cover in Bathroom (24.4)
- Robe Hook(s) Inside Bathroom
- Deluxe Shower with Curved Rod & Curtain

## **ENTERTAINMENT**

- + 32" TV in Living Area
- 32" TV in Bedroom (24.1)
- Winegard<sup>®</sup> ConnecT<sup>™</sup> 2.0 WiFi / 4G / TV Antenna
- Upgraded Living Area Speaker Connected to Dash Radio
- Cable TV Readv
- HD/DSS Satellite Ready

## **ELECTRICAL & PLUMBING**

- Onan<sup>®</sup> RV OG 4000 Gas Generator
- 30-amp Detachable Shoreline Power Cord
- Automatic Shoreline-to Generator Transfer Switch
- Automatic Generator Start (AGS)
- Solar Prep Includes Solar Controller
- Rapid Camp+<sup>®</sup> Multiplex Wiring Control System
- Sinale, High Output, Roof Air Conditioner

STRUCTURAL

WARRANTY

**W THOR** 

5 /FAD

LAMINATION



- Second Auxiliary House Battery
- Exterior LP Connection
- 6-gallon DSI Gas/Electric Water Heater
- 1" Fresh Water Tank Drain
- Black Tank Flush
- 360° Siphon RV Holding Tank Vent Cap
- Outside Shower

#### **ELECTRICAL &** PLUMBING OPTIONS

- 100-watt Solar Panel with Controller
- Holding Tanks with Heat Pads

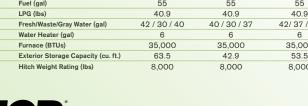
For a complete listing of available features, visit thormotorcoach.com/axis.

Use your phone's camera to find out more information.



Just scan the code!

	24.1	24.3	24.4	
Chassis	Ford	Ford	Ford	
Gross Vehicle (GVWR)	12,500	12,500	14,500	
Gross Combined (GCWR)	18,500	18,500	22,000	
Wheel Base	188"	188"	188"	
Exterior Length (w/o ladder)	25'-8"	25'-9"	25'-8"	
Exterior Height (w/AC)	11'-0"	11'-0"	11'-0"	
Exterior Width (w/o mirrors)	94"	94"	94"	
Interior Height (living area)	82"	82"	82"	
Awning Size	17'	17'	17'	
Fuel (gal)	55	55	55	
LPG (lbs)	40.9	40.9	40.9	
Fresh/Waste/Gray Water (gal)	42 / 30 / 40	40 / 30 / 37	42/37/30	
Water Heater (gal)	6	6	6	
Furnace (BTUs)	35,000	35,000	35,000	
Exterior Storage Capacity (cu. ft.)	63.5	42.9	53.5	
Hitch Weight Rating (Ibs)	8,000	8,000	8,000	



IMPORTANT-PLEASE READ: This brochure reflects product design, fabrication, material, components and specifications at the date of printing, which date is disclosed below. Please visit us online at ThorMotorCoach.com or consult with your selling dealership for the latest in standards, options, specification and technical information. Photographs in the brochure may depict optional equipment or may only be available in certain floor plans. Components, appliances and the chassis may have been manufactured in a calendar year before the vehicle's designated model year. All capacities are approximate. The actual length of the vehicle may differ from that indicated in the brochure due to variances in the manufacturing processes and/or installed components. All dry weights are based on standard model features and do not include optional features or equipment. Component part and appliance manufacturers issue limited warranties covering portions of the vehicle not covered under the limited warranty we issue Copyright Thor Motor Coach, Inc. © OH 01/05/2022

thormotorcoach.com/axis



- Leatherette Tri-Fold Sofa & Removable Pedestal Table with Cup Holders (24.1) Leatherette Dinette Booth with Cup Holders (24.3) Leatherette Manual Murphy-Bed Sofa with
- 12-volt Attic Fan with Switch **BEDROOM & BATHROOM** Two (2) Twin Sofa Beds with Upholstered